# **Augmenting Sparse Corpora for Enhanced Sign Language Recognition and Generation**

# Heike Brock<sup>1</sup>, Juliette Rengot<sup>2</sup>, Kazuhiro Nakadai<sup>1</sup>

<sup>1</sup>Honda Research Institute Japan Co., Ltd., <sup>2</sup>Ecole Nationale des Ponts et Chaussées 8-1 Honcho, Wako-shi, Saitama 351-0188, Japan, 6 et 8 avenue Blaise Pascal, 77455 Champs-sur-Marne, France {h.brock, j.rengot, nakadai}@jp.honda-ri.com

#### **Abstract**

The collection of signed utterances for recognition and generation of Sign Language (SL) is a costly and labor-intensive task. As a result, SL corpora are usually considerably smaller than their spoken language or image data counterparts. This is problematic, since the accuracy and applicability of a neural network depends largely on the quality and amount of its underlying training data. Common data augmentation strategies to increase the number of available training data are usually not applicable to the spatially and temporally constrained motion sequences of a SL corpus. In this paper, we therefore discuss possible data manipulation methods on the base of a collection of motion-captured SL sentence expressions. Evaluation of differently trained network architectures shows a significant reduction of overfitting by inclusion of the augmented data. Simultaneously, the accuracy of both sign recognition and generation was improved, indicating that the proposed data augmentation methods are beneficial for constrained and sparse data sets.

Keywords: sign language, machine learning corpus, data augmentation, motion capture data, avatar animation

#### 1. Introduction

In contrast to resources on spoken language, signed machine learning data can hardly be obtained from scratch. Instead, signed conversations need to be recorded first using movement sensing devices such as video or depth cameras, and their content be annotated with the help of experienced or fluent signers. For this reason, corpora for Sign Language (SL) research are seldom as extensive as their spoken counterparts. Corpora for specific tasks such as sign recognition or avatar animation require even more specialized capture environments and settings, consuming a high amount of both financial and human resources. This leads to small and sparse SL corpora that are seldom able to depict all linguistic features under a natural vocabulary scope: common corpora either focus on specific aspects (e.g. facial expressions for sign avatar synthesis (Gibet et al., 2016; Ebling and Huenerfauth, 2015)) or specific language domains (e.g. weather reports (Koller et al., 2015; Umeda et al., 2016)) and usually contain a very small subset of lexical items or separated signs only (Pigou et al., 2014; Ong and Ranganath, 2005).

Especially for the application of modern Machine Translation (MT) methods that base on pure data-driven artificial networks, common SL corpora appear insufficient to learn meaningful data representations. To develop sign recognition and synthesis systems that are robust towards outliers and universally applicable without prior domain knowledge, future data sets need to considerably increase their amount of training data. Here, it appears reasonable to modify existing data in such a way that new data is created that contains the significant characteristics of the signed expressions and their variant lexical items, while simultaneously maintaining their linguistic shape and semantic meaning. However, this requirement excludes the use of common simple data augmentation strategies such as mirroring and flipping or cropping, and new strategies for data augmentation have to be found to develop highly accurate communication technologies in the future.

A number of data augmentation strategies that could be used to increase the number of available training data without data loss are given in this work. Based on a corpus of motion captured sentence expressions in Japanese Sign Language (JSL), we evaluate the benefit of the presented data augmentation methods on the learning of a deep recurrent neural network architecture. Results indicate that problems characteristic for small and sparse data sets can be reduced, suggesting the benefit of the presented strategies for future SL translation interfaces.

#### 2. Machine Learning Corpus Augmentation

Data augmentation is a common machine learning strategy to improve accuracy of classifiers and predictors. Its deployment bases on the presumption that machine learning models do not generalize well when they are trained on data sets that do not contain sufficient variation within the data. Previous research utilizing image training data has shown that data augmentation can act as a regularizer and prevent overfitting of the neural networks (Simard et al., 2003; Cireşan et al., 2010): the more data a machine learning model has access to, the more useful information can be extracted from the original data set and hence the more effective it can be. In line with these results, the most accurate image classification or segmentation networks presented within the last years all utilize techniques to artificially synthesize new samples from existing ones, such as the Imagenet (Krizhevsky et al., 2012) or its succeeding, even deeper network variations (Szegedy et al., 2015; He et al., 2016). Consequently, data augmentation should be particularly useful when the number of available training data is small and new training data cannot be acquired easily, as it is common for sign language corpora. This holds especially true when deep neural networks – that rely largely on the number of available sample data for network learning – are applied.

#### 2.1. Data Augmentation and SL

Images are the most commonly used machine learning data type for manipulation and artificial sample synthesis. This is because the content of an image can already be sufficiently altered by simple modifications such as adding minor perturbations (e.g. noise, blur or contrast) or minor transformations (e.g. mirroring, rotation, shearing or zooming) (Asperti and Mastronardo, 2017). A recent, more advanced possibility to change data content is the modification of image style with the help of Generative Adversarial Networks (Perez and Wang, 2017). Common to all those manipulations however is that they cannot be applied to time-series data without altering the semantic content of the underlying data: already simple changes like mirroring can render a signed expressions meaningless from a linguistic point of view.

To date, few studies discuss the effect of data warping on machine learning corpora of time-serial data such as handwriting strokes (Wong et al., 2016) or data acquired by an accelerometer (Munoz-Organero and Ruiz-Blazquez, 2017). However, these data streams are of relatively small dimensionality as compared to full body signing movements, and potential data augmentation strategies have to be investigated separately to validate their benefit with a respective SL corpus.

## 3. Experimentation

In this work, we evaluate the benefit of multiple motion sequence augmentation methods on the base of the performance of a Recurrent Neural Network (RNN) for the recognition of signed sentence content. This RNN constitutes a simple implementation of the sequence to sequence model (Seq2Seq) (Sutskever et al., 2014) for English-French translation with a set of Long-Short Term Memory (LSTM) cells and is similar to a simple encoder-decoder pipeline (Cho et al., 2014). One of the main advantages of this network architecture is that no prior data segmentation is required and the signing sequences can be used as is as network input. The network was trained using a specialized corpus of signed sentence expressions in JSL captured with an optical motion capture system. Here, the idea was to utilize a corpus of data streams that are highly detailed and accurate, so that they could not only be used for the recognition of signed content but also for the generation of virtual signing avatars in the future.

#### 3.1. Corpus and Network Details

379 sentence structures were signed in 2 to 3 different speeds by one fluent signer (Child of Deaf Adults) and simultaneously recorded utilizing a dense Vicon optical motion capture system of 42 cameras (Figure 1). Position and rotations of all relevant body and finger joints as well as facial motion capture were acquired to build a dense set of signing movements able to represent all relevant aspects of a signed expression.

In total, 740 sentences with a vocabulary of 195 words and their corresponding gloss annotations were recorded. Within this corpus, 69 groups of 4 to 6 sentences with similar vocabulary were composed to ensure the repetitive occurrence of the chosen word content. Every group of sen-





Figure 1: A set of 48 optical cameras was used to record the signed motion sentences. Marker were densely placed on body, finger and face of the sign speaker to obtain a dense collection of sign motion data.

tences furthermore contained basic grammatical structures of JSL including non-manual signs and context information (Brock and Nakadai, 2018). In concrete, these were directional and syntactic information such as affirmation, negation and interrogation, adjective inflection (annotated as (CP2) for the comparative and (CP3) for the superlative), logical content separation, as well as compound verbs built from space and size classifiers (annotated e.g. as CL(P) for a location indication or CL(2ppl) for a two-person indication).

One sentence pattern of each group was randomly chosen for evaluation (154 sentences) and the rest for training (586 sentences). For every data augmentation strategy tested, the number of available training data was then increased by synthesizing new data streams from the original motion capture training data. Next, a new network was learned and the network performance for recognition of the test sentences determined. According to the specification of the Seq2Seq model, the model was trained taking as input the JSL motion sentences and as output one-hot encoded vectors of the respective sentence expression in gloss annotation. To recognize words within the sentence, an additional layer then performed a softmax function on the separate encoding parts (representing classes) of each output sequence and chose the word with the higher probability each time. Lastly, network outputs were post-processed by removing repeated output words.

Throughout the experiment, network parameter such as the number of hidden layers or the size of the LSTM cells were left unchanged to enable the best comparability within the various training results. These parameters were: 1 hidden layer with 256 LSTM cells and six different buckets of length 400, 500, 600, 700, 800 and 900 frames to account for varying sentence length. The recognition network was trained for 2000 epochs for every comparison and the loss function employed was the cross entropy. For the optimization of the LSTM cell parameters, we used the Adagrad optimiser

It should be noted that motion capture data are seldom used for sign recognition in practice due to the high cost, overhead and effort of data acquisition. Instead, motion captured data sets are more relevant for sign synthesis and avatar animation tasks. For the comparison in this work, we still chose to implement and evaluate a recognition network instead of a generation network, mostly due to the reason that the output of recognition networks are easier to

evaluate in terms of accuracy and training loss. Since the Seq2Seq model can be used to generate and at the same time understand sequences, the identical model could also be used for synthesis of a motion sequence from gloss annotation input in the future.

#### 3.2. Applied Augmentation

Three data augmentation strategies were chosen to increase the number of available training data in this work: noise, reversing sequence streams based on anthropometric specifications and sequence warping according to length of different sequences of similar content. Every approach enabled us to double the respective underlying corpus size, leading to differently sized training corpora for the learning of five independent sign recognition networks. These were a simple baseline network trained on only the motion captured data, one network using additional noised corpus data, one network using additional anthropometric reversed sequence streams, one network including warped variations of the original and reversed streams and one network combining all of the augmentation strategies.

#### 3.2.1. Noise

The simplest way of creating new samples must be adding noise to the existing ones. We assessed the effect of two noise types here: basic Gaussian noise and Perlin noise known to better suit the characteristics of human motion.

**Gaussian Noise** We considered a random variable following a Gaussian distribution  $X \sim \mathcal{N}(0, 0.02)$ . At each time step, new coordinates were obtained by adding this random variable to the former data:

$$\begin{cases} x' = x + \mathcal{N}(0, 0.02) \\ y' = y + \mathcal{N}(0, 0.02) \\ z' = z + \mathcal{N}(0, 0.02) \\ \alpha' = \alpha + \mathcal{N}(0, 0.02) \\ \beta' = \beta + \mathcal{N}(0, 0.02) \\ \gamma' = \gamma + \mathcal{N}(0, 0.02) \end{cases}$$

with x (x') representing the former (new) position along the lateral axis, y (y') the former (new) roll position along the dorsal axis, z (z') the former (new) position along the vertical axis,  $\alpha$  ( $\alpha'$ ) the former (new) pitch angle,  $\beta$  ( $\beta'$ ) the former (new) roll angle and  $\gamma$  ( $\gamma'$ ) the former (new) yaw angle. We added this noise to only five significant joints, namely the head, both elbows and both wrists (Guo et al., 2016).

**Perlin Noise** Different than for the Gaussian noise, noise characteristics were chosen in dependence on the considered joint: the more distal the joint, the lower the noise amplitude and the higher the noise frequency. We used amplitude and frequency values demonstrated to be meaningful for use with SL motion capture data (Mcdonald et al., 2016) to add Perlin noise to hips, waist, upper spine, neck, shoulders, elbows and wrists.

#### 3.2.2. Anthropometric Reversing

In JSL, some words, like the name "Yamamoto" or "book", need both hands to be expressed whereas other ones, like the name "Sato" or "mother", are one-handed. For the latter, both the right and the left hand can be used. JSL signers usually have a "dominant hand": right-handed signers

use more often their right hand, and vice-versa. However, it is possible to switch hands if it is more convenient in a particular situation (e.g. when driving or holding something) (Nakamura, 2006), or to emphasize spatial content information within a sentence expression. Therefore, it is critical that our corpus contains both right-handed and left-handed examples of each words. Woefully, the original dataset was strongly imbalanced because data was recorded from only one right-handed signer. That is why additional data representing the same motion as executed by the opposite body half should improve robustness of a training corpus.

To synthesize such movements, we mirrored the data streams of all upper body joints along the vertical axis by swapping right and left values. Moreover, we changed the sign of pitch translations as well as roll and yaw angles. To give a more natural feeling, roll and yaw angles of the head also took their opposite values. Using a virtual avatar displaying the motion capture data (Figure 2), we verified the naturalness and accuracy of the anthropometric reversed sentence expression.



Figure 2: A screen-shot of the original motion (Right) and of the reversed motion (Left), executed by our avatar.

#### 3.2.3. Dynamic Time Warping

For each corpus sentence, at least two repetitions of different signing pace were available, providing the possibility to generate new time variations with Dynamic Time Warping (DTW). First and foremost, it is interesting to note that all recorded data contained static phases at the beginning and at the end of no content information. Therefore, all sentences were first truncated by a simple threshold metric that kept insignificant sequence parts small. The shortest sequence among all captures of identical sentence content was then aligned to the length of the longest sequence, and vice versa.

Let  $S_1$  and  $S_2$  be two sequences. In order to obtain a sequence of the same length as  $S_2$ ,  $S_1$  is stretched ( $S_1 < S_2$ ) or squeezed ( $S_1 > S_2$ ) by uniform scaling. Scaling is not necessary for sequence alignment, but considered beneficial to increase invariance to large variances in global scale (Fu et al., 2008). The formula to scale a time series  $Q = (Q_1, Q_2, \ldots, Q_m)$  of length m to produce a new time series  $QP = (QP_1, QP_2, \ldots, QP_p)$  of length p is defined by:

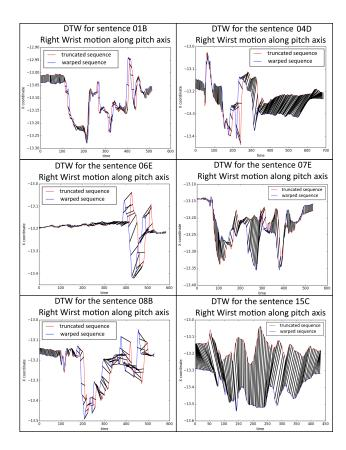


Figure 3: Six sample alignments obtained by applying DTW to uniformly scaled sequences.

$$QP_j = Q_{j,\frac{m}{n}}$$
 where  $1 \le j \le p$ 

Next, DTW was used to adjust the sequence to small local misalignments. We made use of the implementation of fastDTW (Salvador and Chan, 2007) (Figure 3). For two sequences  $S_1=(x_1,\ldots,x_N)$  and  $S_2=(y_1,\ldots,y_N)$ , we obtained the optimal warping path P of length L:  $P=((a_1,b_1),\ldots,(a_L,b_L))$ . The best alignment (i.e. with minimal total cost) assigned  $x_{a_\ell}$  to  $y_{b_\ell}$  with  $\ell\in [\![1,L]\!]$ .

The warped sequences showed some defects and appeared less natural than the original data when transferred onto the virtual avatar. On the one hand, we could observe stutters in the motion data generated by expansion of the shorter sequences. On the other hand, transformation of the longer sequences gave rise to hasty motion. As a consequence, warped sentence expressions might be difficult to understand when displayed using the virtual avatar. In order to make the motion more natural, we added a smoothing function to the warped sequence outputs. Clearly, this solution has drawbacks: gestures lost in accuracy and sharpness. Applying a moving average over 5 or 11 data points seemed to be a good middle-of-the-road solution.

We applied this method to both the original and anthropometric reversed data. Thus, we create 2960 additional files for network training.

### 4. Results

In this section, we present the results obtained with the five different corpora mentioned hereinbefore. For comparison, the evaluation set was always composed of the same

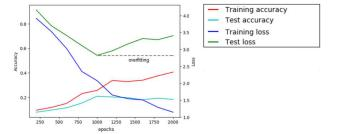


Figure 4: Loss and accuracy evolutions during network training whithout data augmentation, here shown for Bucket 3 of length 600.

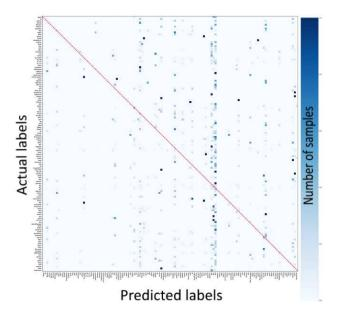


Figure 5: Normalized confusion matrix plot for the sign recognition model trained on non-augmented data and evaluated on the test set.

154 samples describing the 69 different sentence patterns. To speed up the compilation, we did not take into account the facial motion capture data which is commonly also not available for recognition scenarios.

## 4.1. Original corpus

Network learning on the original corpus only gave insufficient results with test accuracy never exceeding 20%. As Figure 4 illustrates, test loss stopped decreasing after few hundred epochs and even started to increase shortly after. Such training characteristic is commonly known as overfitting, and the resulting model must fail to fit (and hence correctly classify) unknown data. The normalized confusion matrix for the learned recognition model (Figure 5) proves this assumption, as many words were confused with each other. Finally, this model was not efficient with the given recognition task and returned incorrect sentences without meaning (Figure 6).

Both the confusion matrix and the decoded sentence output show that the network model chose certain words more frequently than others. In particular, the words "pt1" (pointing towards oneself), "pt2" (pointing towards a second, opposing person) and "pt3" (pointing towards a direction or object in space) were misclassified and repeated in arbi-

Sentence ID	01E_01					
True	pt2 mother pt3 cafe CL(P) pt3 tasty(CP3)					
annotations	banana strawberry cake eat end pt3?					
Result	pt1 pt1 pt3 pt3 however mother mother no no pt3					
Sentence ID	26C_02					
True	Sato woman what pt3 translate man					
annotations	skillful despite recommend no pt3					
Result	pt2 friend friend always can pt2 swim swim no pt3					
Sentence ID	69A_03					
True annotations	this year Hawaii go think pt1					
Result	Suzuki man friend woman CL(2ppl) Hawaii swim past pt1 pt3 pay pt3 pt3 pt3 pt3 pt3 pt3 beg					

Figure 6: Three examples of the decoded sentences obtained by evaluating the model trained on non-augmented data

trary order. All three words correspond to pointing gestures that indicate spatial and contextual references and are frequently used in JSL sentence structures. Indeed, they can occur multiple times within one single, grammatically correct JSL sentence and represent the three most represented words in the corpus. As expected, a simple machine learning corpus of JSL expressions should consequently not be considered sufficient to learn a reliable and meaningful recognition network. On the other hand, lexical items that are of very discriminant structure – such as for example the sign for "Hawaii" – could be retrieved correctly from the test data, indicating that the network model is generally capable to learn the specific features of different lexical items.

#### 4.2. Noise

Gaussian noise The inclusion of training data augmented with Gaussian noise seemed to reduce the overfitting problem as the training loss decreased constantly (Figure 7). However, the test loss still remained quite far from training loss. As compared to Figure 4, test accuracy was brought closer to the training accuracy and now varied between 15% and 35% over the different buckets. Further analysis using the confusion matrix and decoded sentence recognition did not show any improvements and the output could still not be considered relevant or reliable. Semantically (and also morphologically) different lexical items such as for instance given in the sentences 26C\_02 and 69A\_03 (as listed in Figure 6) could not be distinguished. Moreover, again all pointing gestures were abnormally often detected and predicted labels tended to be selected from a restricted set of vocabulary. We assumed that Gaussian noise-augmented data may either not be different enough from the original data – or too different from the original data, respectively - to significantly improve the learning process. Another possible explanation of those results could be that the five considered joints were not significant enough: in a signed expression, finger joints, facial movements and eye-gaze often carry further meaningful information. We therefore expanded the previous augmentation to all joints, but did not obtain considerably different results. As a conclusion, we did not keep Gaussian noise files in the following.

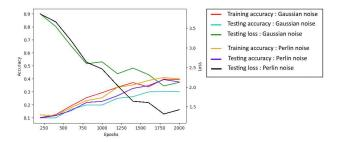


Figure 7: Loss and accuracy evolution during network training when using the original MoCap data and additional noise-augmented data, here shown for Bucket 3 of length 600. Gaussian noises come to the red, green and cyan curves. Perlin noises produce the black, orange and purple curves.

**Perlin noise** Replacing Gaussian noise with Perlin noise decreased the test loss, improved test accuracy and seemed to settle the overfitting problem well: for all the six buckets, the test loss was continuously and smoothly decreasing, and the test accuracy remained close to the training one (Figure 7). We obtained test accuracies between 20% and 55% within the respective buckets.

While studying confusion matrix plots, we noted that signs were still confused to the most frequent lexical items, and especially the referential pointing "pt3". Considering the procedure of the performed data augmentation, these misclassifications could be explained well with the underlying data structure: as all corpus sentences were uniformly augmented, also their internal word count was equally increased. This means that the absolute count of frequent lexical items expanded as compared to the absolute count of infrequent lexical items. In conclusion, it appears reasonable to apply data augmentation only to those parts of the training data that contain none or few of the most frequent words, or to include and augment single words of low frequency, to better balance the general word distribution in the training corpus.

## 4.3. Anthropomorphic Reversing

Now, let us have a look at the corpus augmented with the anthropomorphic reversing strategy. Similar as for using Perlin noise, the overfitting problem seemed to be solved well, while test accuracies ranged between 20% and 50% within the respective buckets. Nevertheless, no significant positive changes could be registered in either the confusion matrix nor the decoded sentence recognition output and results shall hence not be further dicussed here.

#### 4.4. Dynamic Time Warping

Inclusion of the warped sentences could not further improve the data and gave similar results than the previous (smaller) corpora with respect to network training parameters. Test accuracies varied between 20% and 50% depending on buckets, while decoded sentences were still as irrelevant as before. Supported by the visual data inspection performed with the virtual avatar, we suppose that DTW did not necessarily preserve all meaningful properties of the signing dynamics. Human gestures follow certain laws related to motor control. DTW may introduce data which

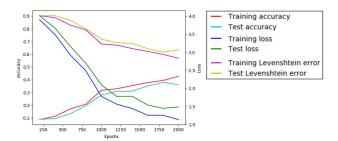


Figure 8: Loss and accuracy evolutions during network training when using the original MoCap data and its anthropomorphically reversed data, here shown for Bucket 3 of length 600.

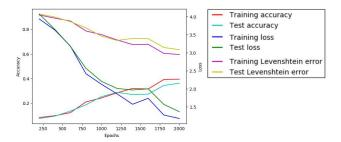


Figure 9: Loss and accuracy evolutions during network training when using the original MoCap data and its warped versions, here shown for Bucket 3 of length 600.

violate these kinematics, leading to unnatural signing data streams that might influence recognition.

#### 4.5. Final set

Finally, we trained our network with a corpus including the original data and synthesized files of all data augmentation strategies. In concrete, these were Perlin noise, anthropometric reversing and DTW applied to both the original and reversed sequences. Resulting test accuracies ranged between 20% and 55% depending on buckets, and good overall network training could be achieved (Figure 10).

Differences between the new confusion matrix (Figure 11) and the original one (Figure 5) are obvious, but oppose our first expectations: instead of higher accurate recognition, signs were even stronger confused to few certain lexical items. Surprisingly, predominantly detected words were not the frequent pointing gestures "pt1", "pt2" and "pt3", but words that seem to be randomly chosen from the available corpus vocabulary such as "recommend" and "beautiful". Moreover, discriminant lexical items like "Hawaii", whose presence within a sentence pattern could be correctly identified within the test data beforehand, could no longer be retrieved from the test data (Figure 12).

### 5. Discussion

All of the previous data augmentation strategies improve the general model trainability and extend the amount of corpus data for better use in deep recurrent neural networks, as summed up in Table 1. In particular, the main target of reducing network overfitting could be addressed well by adding a larger number of unknown training data. This is promising as it suggests that further extended data corpora

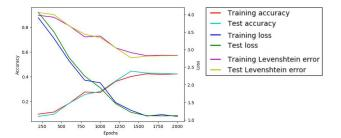


Figure 10: Loss and accuracy evolution during network training when using the final set, here shown for Bucket 3 of length 600.

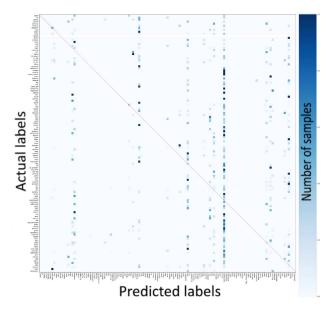


Figure 11: Normalized confusion matrix plot for the sign recognition model trained on the final corpus using all data augmentation methods.

could also improve the robustness and accuracy of future translation systems.

In our specific context, the addition of Gaussian noise may be the less efficient method because general test accuracy does not surpass 35%. Highest test accuracies that could be reached were of approximately 55%. Although this number appears small, results are encouraging for the given context of unsegmented and consecutive SL data streams: to date, continuous sentence expressions have rarely been utilized to learn machine translation networks. Best results were reported for continuous hand-shape recognition using a convolutional neural network trained on a considerably larger set of video data, but could also not surpass accuracies of approximately 60% (Koller et al., 2016).

Despite the improved network trainability, data augmentation could not support reliable sentence recognition. We assume this to be mainly due to the unbalanced characteristic of the training corpus: as discussed, SLs contain specific lexical items that are used repetitively within most sentence patterns. Hence, the network architectures quickly fit to these words and preferably chose the lexical items in their recognition output. Specialized data augmentation strategies such as the Synthetic Minority Over-Sampling

Sentence ID	01E_01					
True	pt2 mother pt3 cafe CL(P) pt3 tasty(CP3)					
annotations	banana strawberry cake eat end pt3?					
Result	neg pay recommend cake beautiful camping think wife pt3 pt3 recommend recommend pt3 recom. recommend recommend recommend					
Sentence ID	26C_02					
True	Sato woman what pt3 translate man					
annotations	skillful despite recommend no pt3					
Result	neg from recommend lover recom. tasty flower recommend recommend pt3 recommend recom. recommend recommend take take recommend					
Sentence ID	69A_03					
True annotations	this year Hawaii go think pt1					
Result	neg from wife wife recom. watch money pt1 neg recommend recommend recommend pt3 recom. recommend recommend recommend					

Figure 12: Three examples of decoded test sentences obtained by evaluating the model trained on the final corpus including all data augmentation methods.

Technique (SMOTE) are shown to improve network performance in imbalanced class problems (Chawla et al., 2002). In the next step, it should therefore be tested whether such data augmentation could also provide benefits for corpora of continuous signed sentence expressions.

To understand the results obtained with the final data set, it is furthermore necessary to investigate why less frequent lexical items were repeatedly misclassified when learning a network using a combination of original data and all data augmentation strategies. Here, it might be possible that the final number of artificially synthesized training samples was too large as compared to the number of available real signing captures, masking out significant features in the training data. In such case, it appears reasonable to introduce a minimum ratio between original and augmented data that should be preserved to ensure successful network training.

#### 6. Conclusion

In this work, we presented and discussed potential data augmentation methods for artificial synthesis of movement sequences that are applicable to the time-serial and complex semantic character of a signed sentence expression. We have seen that the proposed data augmentation strategies are able to increase the number of available training data, while leaving the semantic meaning of the signed expression unchanged. Results show that overfitting, a common problem of small and sparse data sets, can be reduced efficiently. The inclusion of similarly augmented data in any type of SL corpus can therefore be expected to yield better sign language translation networks without the need for additional costly data acquisition or annotation in the future. By removing obstacles of data availability, this could then boost the development of more robust and accurate translation tools.

#### 7. References

Asperti, A. and Mastronardo, C. (2017). The effectiveness of data augmentation for detection of gastrointesti-

Data	NB	Training	Testing	Over	Sign
Set	Files	Acc.	Acc.	Fitting	Recog.
Normal	808	0.2	0.1		
		0.3	0.15	Yes	Not
		0.35	0.15		
		0.4	0.2		
		0.5	0.2		relevant
		0.6	0.2		
	1616	0.2	0.2	N	
		0.3	0.25		Not
		0.35	0.3		
Noise	1616	0.4	0.4	No	
		0.45	0.45		relevant
		0.55	0.55		
Reverse	1616	0.2	0.2	No	Not
		0.3	0.3		
		0.35	0.3		
		0.45	0.4		
		0.45	0.4		relevant
		0.55	0.5		
DTW	2288	0.2	0.15	No	
		0.2	0.2		Not
		0.35	0.25		
		0.4	0.35		
		0.4	0.35		relevant
		0.4	0.4		
	5384	0.2	0.2	No	
All		0.35	0.35		Not
		0.35	0.35		
		0.4	0.4		
		0.5	0.5		relevant
		0.55	0.55		

Table 1: A summary table of improvement statistics. Data set "Normal" is composed of all the original files without data augmentation. "Noise", "Reverse" and "DTW" refer to noise-augmentation using Perlin method, anthropometric reversing augmentation and Dynamic Time Warping augmentation respectively. We gather all augmented data sequences in the data set "All". Columns 2 and 3 (for accuracies) are split into six subsections according to the bucket studied placed in ascending order.

nal diseases from endoscopical images. arXiv preprint arXiv:1712.03689.

Brock, H. and Nakadai, K. (2018). Deep jslc: A multimodal corpus collection for data-driven generation of japanese sign language expressions. In *Proceedings of the Eleventh International Conference on Language Resources and Evaluation (LREC 2018)*, page To appear, may.

Chawla, N. V., Bowyer, K. W., Hall, L. O., and Kegelmeyer, W. P. (2002). Smote: synthetic minority over-sampling technique. *Journal of artificial intelligence research*, 16:321–357.

Cho, K., Van Merriënboer, B., Gulcehre, C., Bahdanau, D., Bougares, F., Schwenk, H., and Bengio, Y. (2014). Learning phrase representations using rnn encoder-decoder for statistical machine translation. *arXiv* preprint arXiv:1406.1078.

Cireşan, D. C., Meier, U., Gambardella, L. M., and Schmidhuber, J. (2010). Deep, big, simple neural nets for handwritten digit recognition. *Neural computation*,

- 22(12):3207-3220.
- Ebling, S. and Huenerfauth, M. (2015). Bridging the gap between sign language machine translation and sign language animation using sequence classification. In *Proceedings of the 6th Workshop on Speech and Language Processing for Assistive Technologies (SLPAT)*.
- Fu, A. W.-c., Keogh, E., Hang Lau, L. Y., and Ratanamahatana, C. A. (2008). Scaling and time warping in time series querying.
- Gibet, S., Lefebvre-Albaret, F., Hamon, L., Brun, R., and Turki, A. (2016). Interactive editing in french sign language dedicated to virtual signers: requirements and challenges. *Universal Access in the Information Society*, 15(4):525–539.
- Guo, D., Zhou, W., Wang, M., and Li, H. (2016). Sign language recognition based on adaptative hmms with data augmentation.
- He, K., Zhang, X., Ren, S., and Sun, J. (2016). Deep residual learning for image recognition. In *Proceedings of the IEEE conference on computer vision and pattern recognition*, pages 770–778.
- Koller, O., Forster, J., and Ney, H. (2015). Continuous sign language recognition: Towards large vocabulary statistical recognition systems handling multiple signers. *Computer Vision and Image Understanding*, 141:108–125.
- Koller, O., Ney, H., and Bowden, R. (2016). Deep hand: How to train a cnn on 1 million hand images when your data is continuous and weakly labelled. In *Proceedings of the IEEE Conference on Computer Vision and Pattern Recognition*, pages 3793–3802.
- Krizhevsky, A., Sutskever, I., and Hinton, G. E. (2012). Imagenet classification with deep convolutional neural networks. pages 1097–1105.
- Mcdonald, J., Wolfe, R., Wilbu, R., and Stec, J. (2016). A new tool to facilitate prosodic analysis of motion capture data and a data- driven technique for the improvement of avatar motion. may.
- Munoz-Organero, M. and Ruiz-Blazquez, R. (2017). Time-elastic generative model for acceleration time series in human activity recognition. *Sensors*, 17(2):319.
- Nakamura, K. (2006). *Deaf in Japan: Signing and the Politics of Identity*. Cornell University Press.
- Ong, S. C. and Ranganath, S. (2005). Automatic sign language analysis: A survey and the future beyond lexical meaning. *IEEE Transactions on Pattern Analysis & Machine Intelligence*, (6):873–891.
- Perez, L. and Wang, J. (2017). The effectiveness of data augmentation in image classification using deep learning. *arXiv* preprint arXiv:1712.04621.
- Pigou, L., Dieleman, S., Kindermans, P.-J., and Schrauwen,
  B. (2014). Sign language recognition using convolutional neural networks. In Workshop at the European Conference on Computer Vision, pages 572–578.
  Springer.
- Salvador, S. and Chan, P. (2007). Fastdtw: Toward accurate dynamic time warping in linear time and space.
- Simard, P. Y., Steinkraus, D., Platt, J. C., et al. (2003). Best practices for convolutional neural networks applied

- to visual document analysis. In *ICDAR*, volume 3, pages 958–962.
- Sutskever, I., Vinyals, O., and Le, Q. V. (2014). Sequence to sequence learning with neural networks. In *Advances in neural information processing systems*, pages 3104–3112.
- Szegedy, C., Liu, W., Jia, Y., Sermanet, P., Reed, S., Anguelov, D., Erhan, D., Vanhoucke, V., and Rabinovich, A. (2015). Going deeper with convolutions. In Proceedings of the IEEE conference on computer vision and pattern recognition, pages 1–9.
- Umeda, S., Uchida, T., Azuma, M., Miyazaki, T., Kato, N., and Hiruma, N. (2016). Automatic production system of sign language cg animation for meteorological information.
- Wong, S. C., Gatt, A., Stamatescu, V., and McDonnell, M. D. (2016). Understanding data augmentation for classification: when to warp? In *Digital Image Computing: Techniques and Applications (DICTA)*, 2016 International Conference on, pages 1–6. IEEE.