SiS-Builder: A Sign Synthesis Support Tool

Theodore Goulas, Stavroula-Evita Fotinea, Eleni Efthimiou, Michalis Pissaris

ILSP-Institute for Language and Speech Processing / ATHENA R.C.

Artemidos 6 & Epidavrou, 151 25 Maroussi, Athens, Greece

tgoulas@ilsp.gr, evita@ ilsp.gr, eleni_e@ ilsp.gr

Abstract

SiS-Builder is a web based tool, developed in the framework of the DICTA-SIGN project in order to cover for the need of creating sign language (SL) lexical resources, adequate for sign synthesis performed by a signing avatar (virtual signer). The tool's initial function was to automatically generate SiGML transcriptions of HamNoSys strings, as well as the relevant transcription files, by providing the HamNoSys characters of a sign. SiS-Builder provides an environment, which is accessible by everyone and allows interaction without requiring any special installations on the client side. The tool enables users to create or review HamNoSys notations and SiGML scripts of sign lemmas on line, switch between SiGML data and HamNoSys notations by selecting the wished function, review already created lemmas and proofread avatar performance, also viewing the video of the performed sign. It makes then possible to experiment with the results of synthesis of lexicon items, by either consulting the HamNoSys sequence, for those familiar with the HamNoSys syntax, or animating the results through the avatar with the use of the SiGML script.

1. Introduction

SiS-Builder is an online tool initially developed to serve needs of the DICTA-SIGN project, in relation to creation of SL lexical resources and research work on synthesis and animation. The most prominent need that led to its design and implementation was the requirement to generate SiGML transcriptions of HamNoSys strings in order to feed the sign synthesis avatar of the University of East Anglia (UEA) (http://vh.cmp.uea.ac.uk) (Elliot et al., 2000; Elliot et al., 2004a). In the course of its implementation, SiS-Builder was enriched with a number of functionalities that provide a complete environment for creating, editing, maintaining and testing lexical resources of sign languages, appropriately annotated for sign synthesis and animation. In the rest of the paper the components and functionalities of the tool will be separately presented. The tool is based on open source internet technologies to allow for easy access and platform compatibility, mostly exploiting "php" and 'java script", and is accessible through the following URL: http://speech.ilsp.gr/sl/.

2. A Sign Synthesis support tool

Sign synthesis and animation have been accused in the past for lacking the naturalness of human signing, equally due to avatar motion performance and complete absence of the non-manual articulation elements from synthetic signing (Karpouzis et al., 2007). Research on sign synthesis is currently experimenting with ways to overcome these weaknesses by improving performance of manual articulation and also by implementing nonmanual features (Elliot et al., 2004b). However, the demand for properly coded lexical data to support sign synthesis is increasing, the latter being a time consuming procedure, performed only by human coders (Elliot et al., 2008; Fotinea et al., 2008). SiS-Builder is a tool developed to facilitate creation of lexical resources for sign synthesis, enabling multiple users to create and test their own data sets. As such, the tool is Internet based, free to be accessed by anyone, with no special installation requirements on the client side. It provides a GUI, via which users can automatically create SiGML scripts to be used by the UEA avatar animation engine,

either by entering HamNoSys strings (Prillwitz et al., 1989; Hanke, 2004) of signs already stored in a properly coded lexical database, or by creating HamNoSys annotated lemmas online, using the relevant SiS-Builder function (Figure 1). Once the HamNoSys coded data are provided, automatic conversion of the characters and creation of the corresponding SiGML script takes place. The so created script can be stored upon demand on the SiS-Builder server and be ready for future use.

Editing is also possible on already stored SiGML scripts, which allows for immediate presentation of the modified resource by the avatar. In order to store the new lexical item, however, it is obligatory to provide the relevant HamNoSys descriptions which in turn will be converted and stored as a SiGML script.

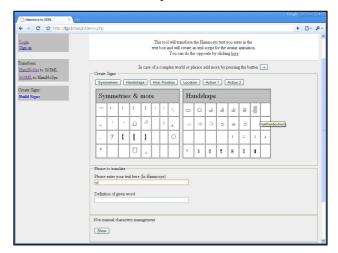


Figure 1: Creating HamNoSys notations online

3. Converting HamNoSys to SiGML

Currently, users may animate a simple sign or a sign phrase consisting of up to four lexical items. To do this, the user has to enter the relevant HamNoSys notations in the field labeled as "*Please, enter you text here*" (Figure 2) in the GUI. After having entered the HamNoSys annotated string in the proper field, the user may add the non manual characters of the sign she/he is dealing with, by first selecting from the "*Non manual characters*" section the "*check*" buttons she/he needs, and then choosing the "*show*" button in the "*Non Manual Characters Management*". The user may choose the non-manual features she/he needs to describe a sign, from an (almost) exhaustive list of non-manual characters, been implemented by UEA. To achieve a performance as close to natural as possible, the user may choose a variety of features, such as combined movements for the head like tilt left and swing right. The user may apply the same procedure for more than one sign until she/he proceeds to the final step, which is creation of the relevant SiGML script. An indicative part of the implemented non-manual features, is shown in Figure 3.

← → C ☆ http://speech	nullsp.gr/sl/index.php	Þ	0-				
afember Total: 10 Now online:	In case of a complex wor Phrase to translate	ld or phrace add more by pressing the button $+$					
dembers: 1	Please enter your text here (In Hamnosys) Please enter your text here (In Hamnosys)						
Guests: 0.	$_^{\odot}\mathfrak{l}^{*}{}^{\times^{2}}\mathfrak{l}^{\times^{2}}\mathfrak{l}^{\oplus}\times^{\mathbb{Z}}\mathfrak{l}\mathfrak{l}\mathfrak{l}\mathfrak{l}\mathfrak{l}\mathfrak{l}\mathfrak{l}\mathfrak{l}\mathfrak{l}$	~(H.)]+ (3_00.×([+***3.00.](+**3.00.×)	44				
	Definition of given word	Definition of given word					
ransform:	Month	Days					
HamNoSys to SiGML							
SiGML to HamNoSys	Head movement	Head movement					
Preate Signs: Build Signs	Nodding U and D Shaking L and R Turned R	Nodding U and D Shaking L and R Turned R	< 1. >				
	Shoulder movement	Shoulder movement					
		×	~				
	Body movement	Body movement					
		×	~				
	Eye gaze direction	Eye gaze direction					
		×	~				
	Eye brows movement	Eye brows movement					
		×	~				
	Eye lids movement	Eye lids movement					
		BB	~				
	Mouth Picture	Mouth Picture					
		lem	_				

Figure 2: Converting HamNoSys to SiGML

ENT</th <th>ITY % 1</th> <th>nose</th> <th>al</th> <th>obrev</th> <th>v</th> <th></th>	ITY % 1	nose	al	obrev	v												
"	WR T	W J	WI.	"													
>																	
ENT</td <td>ITY %</td> <td>nose</td> <td></td>	ITY %	nose															
"	*nose :	abbr	ev	;			1										
	WR writ	nkle	: E	nose			1										
	TW twi	tchi	ng	nos	=												
	WI wide	ened	n	ostr:	i 1:	s											
"	1																
>																	
/																	
	ITY % 1	mout	h	gest	ur	e abl	or	≥v									
< ! ENT		mout: DO2							1	D06	D07	1	DOS	1	D09		
< ! ENT									1	D06	D07	1	DO8	1	D09		
< ! ENT	DO1 JO1	DO2		D03 J03	1	D04 J04	1	D05		DO6			DO8 LO8	35	D09 L09	1	L10
< ! ENT	DO1 JO1 LO1	DO2 JO2		DO3 JO3 LO3	1	D04 J04	1	DO5 LO5	1			1		35		1	L10 L20
< ! ENT	DO1 JO1 LO1 L11	DO2 JO2 LO2		DO3 JO3 LO3		D04 J04 L04 L14	 	DO5 LO5 L15	1	L06	L07	1	LOS	1	L09	1	
< ! ENT	DO1 JO1 LO1 L11	DO2 JO2 LO2 L12		DO3 JO3 LO3 L13		D04 J04 L04 L14	1	DO5 LO5 L15	1	LO6 L16	L07 L17	1	L08 L18	1	L09 L19	1	L20
< ! ENT	DO1 JO1 LO1 L11 L21	D02 J02 L02 L12 L22		DO3 JO3 LO3 L13 L23		D04 J04 L04 L14 L24 L34		DO5 LO5 L15 L25	1	LO6 L16	L07 L17 L27		L08 L18		L09 L19	i I	L20 L30
< ! ENT	DO1 JO1 LO1 L11 L21 L31	D02 J02 L02 L12 L22 L32		D03 J03 L03 L13 L23 L33		D04 J04 L04 L14 L24 L34		DO5 LO5 L15 L25 L35	1	LO6 L16 L26	L07 L17 L27		L08 L18 L28		L09 L19 L29	i I	L20
< ! ENT	D01 J01 L01 L11 L21 L31 C01	D02 J02 L02 L12 L22 L32 C02 C12		D03 J03 L03 L13 L23 L33 C03		D04 J04 L04 L14 L24 L34 C04		DO5 L05 L15 L25 L35 C05		LO6 L16 L26	L07 L17 L27 C07		L08 L18 L28 C08		L09 L19 L29 C09	i I I	L20 L30
< ! ENT	D01 J01 L01 L11 L21 L31 C01 C11	D02 J02 L02 L12 L22 L32 C02 C12	$\overline{1}$ \overline	D03 J03 L03 L13 L23 L33 C03 C13		D04 J04 L04 L14 L24 L34 C04		DO5 L05 L15 L25 L35 C05		LO6 L16 L26 CO6	L07 L17 L27 C07		L08 L18 L28 C08		L09 L19 L29 C09	i I I	L20 L30 C10

Figure 3: Part of the implemented non-manual entities

4. Converting SiGML back to HamNoSys

If wished, SiS-Builder provides for the option to convert a SiGML script back to the corresponding HamNoSys notation. The results of this transformation are depicted in Figure 4. As already mentioned, HamNoSys strings are visualised either by converting data in SiGML format or by selecting a validated lexical item from a list.

5. Repository of sign resources

Registered users of the SiS-Builder environment have access to the signing resources (signs, concepts and phrases) repository incorporated in the environment.

SS-Builder	×	Coogle 👝 🔲 🗶
€ → C	A http://speech.lsp.gr/s//demo2.php	► D• ₽•
	Results	^
	Given Text is:	
	xml version="1.0"? <sigml></sigml>	
	<hns_sign gloss="NHNAS"></hns_sign>	
	<heathcomeanual></heathcomeanual>	
	<pre> </pre> <pre>chamnosys manual></pre>	
	Text in Hamnosys Unicode font:	
	Word 1: MENAS	
	$ \overset{\circ}{\longrightarrow} \begin{bmatrix} & & & \\ & & & & \\ & & & \\ &$]+_∅]
	Word 2 HMERES	
		\$+
¢	Go to the Avatar page to test the results: Signing Avatar	>

Figure 4: Converting SiGML back to HamNoSys

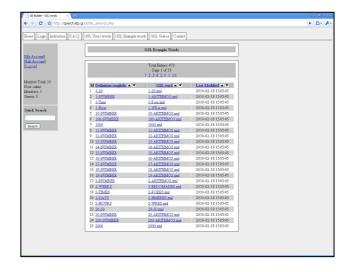


Figure 5: Repository of signs

Users can go through the available list of signs or search for the lexical resource they are interested in, by exploiting the "*Quick-Search*" function, visualised on the left hand side menu of the screen. Figure 5 depicts an instantiation of the GSL repository of lexical resources.

5.1 Users' repository

Registered users of the SiS-Builder environment, are provided with their own repository space. This facility allows users to store, experiment with and modify the lexical resources they have previously created, until they achieve satisfactory descriptions for synthesis, corresponding to appropriate animation performance.

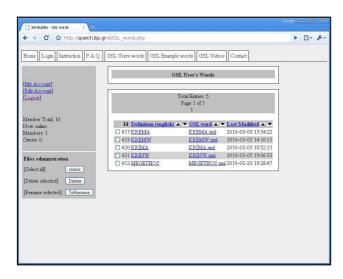


Figure 6: User's repository

Figure 6 depicts a specific user's repository, where modifications of lexical resources may be performed.

5.2 Video repository

In order to facilitate users to create lexical resources for avatar animation or to make it possible to compare natural signing resources, with the avatar's SL performance, a video repository is offered to registered users, containing authentic signing data.

🗋 SS-Builder 🔷 🗧	(D)			
← → (C) ☆ http://spa	eech.llsp.gr/sl/GSL	_videos.php		 D*
Home Login Instruction	FAO GSLU	Jsers words GSL Example wor	ds GSL Videos Contact	
		GSL Vie	leos	
[My Account]				
[Edit Account] [Logout]		Total Entrie Page 1 o 1 2 3 4 5 5	137	
Member Total 10				
Now online:	Id	<u>Video</u> 🔺 💌	Size (KB) 🔺 💌	
Members: 1	1	1000adagonistis.avi	842	
Guests: 0.	2	1001adalagma avi	770	
	3	1002adalaso.avi	613	
Quick Search	4	1003andidkia avi	728	
	5	1004andipalos avi	671	
	6	1005andipolitefsi avi	830	
Search	7	1006adiprosopos avi	804	
	8	1007aziomatikos.avi	693	
	9	1008apaszolimens.avi	856	
	10	1009aparxolo.avi	802	
	11	100hgani avi	571 807	
		1010apati avi	671	
		1011apergia1.avi		
		1012apergia2 avi	774 670	
		1013apolio.avi	670 743	
		1014argia.avi	647	
	17	1015astinomia.avi	047	

Figure 7: GSL videos repository

To demonstrate the comparison utility of the specific functionality, Figure 8 depicts an instantiation of video presentation of a specific lexical item (the GSL sign for "wild" in this example), while Figure 9 instantiates the same lexical item when visualised by the UEA avatar. Search in the video repository is possible either by means of the English form of a lexical item, its Greek form or the name of the corresponding video file. A partial search query is also possible. Users can search for example the item "lawyer" by typing either "lawyer" or "law" or the name of the corresponding video file, if this is known to them, i.e. typing "1061law.avi" or " $\delta \kappa$ " or " $\delta \kappa \eta \phi \rho \varsigma$ ", if they make the same query in Greek. Search results are then presented to the user in a similar way, as the list shown in Figure 8.

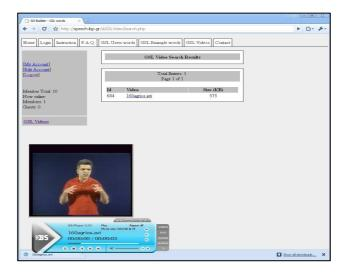


Figure 8: GSL video for the sign "wild"

Lexical resources created in the SiS-Builder environment may feed the UEA signing avatar accessible at: <u>http://vhg.cmp.uea.ac.uk/tech/jas/095z/SPA-framed-guiwin.html</u>. Examples of the signing avatar female model, Anna, are presented in figures 9, 10 and 11 below. In Figure 9 one can observe the avatar environment, which is designed and developed by UEA. On the left hand side of the screen, the SiGML script created by SiS-Builder, describes the sign for "wild", where avatar performance is directly comparable to natural representation of the same sign in the video of Figure 8.

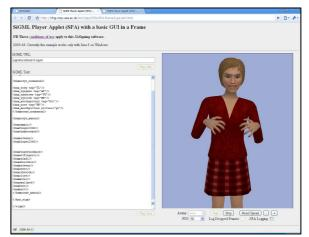


Figure 9: Avatar signing the GSL sign "wild"



Figure 10: Avatar signing (zoom) the GSL sign "cat", demonstrating non manual features implementation

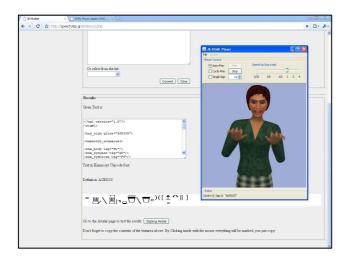


Figure 11: On the background SiS-Builder's results of the GSL lexical resource "wild", while a synonym of the sign represented in Figures 8 and 9 is performed by the UEA avatar

6. Conclusion

SiS-Builder was developed to assist creation of lexical resources appropriately coded for sign synthesis and animation (Efthimiou et al., 2006) in the framework of a specific research task. In this respect, SiS-Builder makes use of the HamNoSys notation system and the SiGML scripting language to speed up lexical resources creation and cover needs for multilingual synthesis. Implementers enriched the initial environment, though, with a number of functionalities which allow for the long term use of the tool by a wide range of users in the scope of creating lexical resources of SLs, fully coded for sign phonology (Kouremenos et al., to appear).

7. Acknowledgements

The research leading to these results has received funding from the European Community's Seventh Framework Programme (FP7/2007-2013) under grant agreement n° 231135.

8. References

- Efthimiou, E., Fotinea, S-E., and Sapountzaki, G. (2006). Processing linguistic data for GSL structure representation. In *Proceedings of the Workshop on the Representation and Processing of Sign Languages: Lexicographic matters and didactic scenarios*, Satellite Workshop to LREC-2006 Conference, May 28, pp. 49--54.
- Elliott, R., Glauert, J.R.W., Kennaway, J.R., and Marshall, I. (2000). Development of Language Processing Support for the Visicast Project. In ASSETS 2000 4th International ACM SIGCAPH Conference on Assistive Technologies, Washington DC, USA, 2000.
- Elliott, R., Glauert, J.R.W., Jennings, V., & Kennaway, J.R. (2004). An Overview of the SiGML Notation and SiGMLSigning Software System. In O. Streiter and C. Vettori (Eds.), *Proceedings of 1st Workshop on Representing and Processing of Sign Languages*,

LREC 2004, Lisbon, Portugal, pp. 98--104.

- Elliott, R., Glauert, J.R.W., & Kennaway, J.R. (2004). A Framework for Non-Manual Gestures in a Synthetic Signing system. In Keates, S., Clarkson, P.J., Langdon, P., & Robinson, P., (Eds.) *Proceedings of 2nd Cambridge Workshop on Universal Access and Assistive Technology* (CWUAAT), Cambridge, UK, 2004, pp. 127--136.
- Elliott, R., Glauert, J.R.W., Kennaway, J.R., Marshall, I. and Sáfár, E. (2008). Linguistic Modelling and Language-Processing Technologies for Avatar-based Sign Language Presentation. In Efthimiou, Fotinea, Glauert (eds) *Emerging Technologies for Deaf Accessibility in the Information Society*, Special Issue, *Journal of Universal Access in the Information Society*, Vol 6, No 4, pp. 375--391.
- Hanke, T. (2004). HamNoSys representing sign language data in language resources and language processing contexts. In *LREC 2004, Workshop proceedings: Representation and processing of sign languages*. Paris: ELRA, 2004, pp. 1--6.
- Fotinea, S-E., Efthimiou, E., Karpouzis, K., Caridakis, G. (2008). A Knowledge-based Sign Synthesis Architecture. In Efthimiou, Fotinea, Glauert (eds) *Emerging Technologies for Deaf Accessibility in the Information Society*, Special Issue, *Journal of Universal Access in the Information Society*, Vol 6, No 4, pp. 405--418.
- Karpouzis, K., Caridakis, G., Fotinea, S-E., and Efthimiou, E. (2007). Educational Resources and Implementation of a Greek Sign Language Synthesis Architecture. *Computers and Education*, Elsevier, Volume 49, Issue 1, August 2007, pp. 54--74, electronically available since Sept 05.
- Kouremenos, D., Fotinea, S-E., Efthimiou, E., and Ntalianis, K. (2010). A Prototype Greek Text to Greek Sign Language (GSL) Conversion System. *Behaviour* & *Information Technology Journal (TBIT)*, (in print).
- Prillwitz, S., Leven, R., Zienert, H., Hanke, T. and Henning, J. (1989), HamNoSys. Version 2.0. Hamburg Notation System for Sign Language: An Introductory Guide, Hamburg: Signum Verlag, 1989.